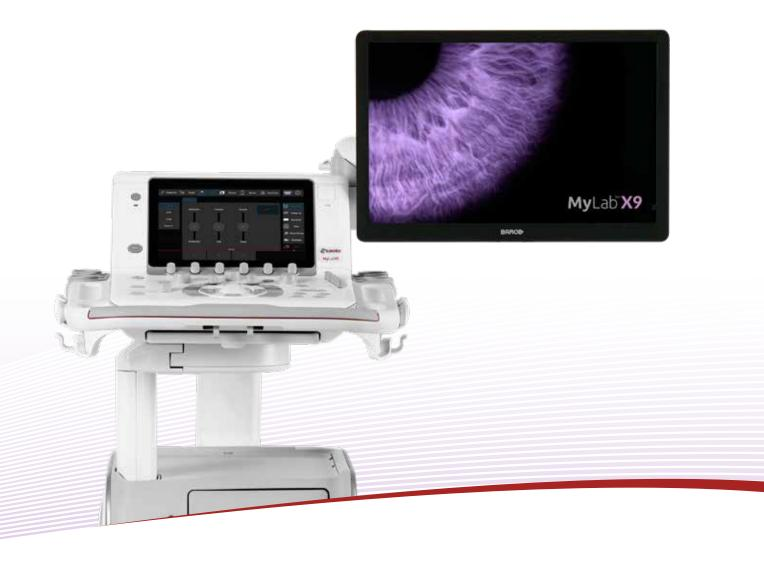
### MyLab™X9

# Opening infinite horizons





When research is oriented towards the evolution of products and solutions for the continuous improvement of diagnosis in terms of imaging and workflow, when research is focused on expanding technological potential, and exploring unexplored horizons, the result is pure innovation.



### **Opening infinite horizons**

Powerful and **innovative**, MyLab™X9 is the new Esaote **X ULTRA™** platform, with embedded state-of-the-art technologies and top-level image quality, to explore infinite horizons in ultrasound imaging.

Artificial intelligence, supporting a straightforward exam workflow, combined with a comprehensive multimodality connectivity lead the radiologist towards new frontiers in diagnostic and in device's use experience.

Intelligent architecture, Italian design and premium ergonomics elevate the everyday clinical experience as never before.











CONNECTIVITY



### Infinite horizons in innovation



#### MyLab™X9



Thanks to the new 64-bit **Intelligent Architecture** and faster GPU computing capabilities\*, new processing techniques enable multitasking to maximize efficiency in all working conditions.



Embedded-core Active
Technology combined with
iQProbes deliver smart
focalization and color
quantification processing
to reach unprecedented
performance.





Processing with Empowered
New Generation XView, MView,
and @Speed ultrasound velocity
setting enhance image quality for
immediate diagnosis.



**Insightful Workflow**: @Scan, @Doppler, **AutoOB**, and **Zero-click** technologies elevate the clinical experience.

More focus on patients, less on parameters, with the exclusive @asyMode and @asyColor intuitive finger-touch image optimization and intelligent algorithms.

### Infinite horizons in image quality

The high-quality **Barco Eonis** display presents sharp, bright images with high contrast and a wide viewing angle. Eonis uses the latest advancements in LED backlight technology, ensuring a **higher brightness** that can be maintained over a longer period of time.

The display's unique front consistency sensor ensures fast power-up and continuous **luminance stability**.

Broaden your horizons with **Full screen capability** and **Extended Field of View** modality.

iQProbe active technology with appleprobe, for a stress-free and ergonomic experience, high sensitivity matching layers, thermal efficiency, and Single Crystal Technology provide optimal spatial and contrast resolution to achieve top-level image quality.





### Infinite horizons in connectivity and multimodality

Streaming technology enables real-time streaming of ultrasound exams, together with Camera on your tablet, phone or laptop, opening up a new era in connectivity.

**Multimodality Archive** as the key point for effective patient follow-up:

- Full **DICOM** connectivity, including Q/R
- MyLab™Desk evo

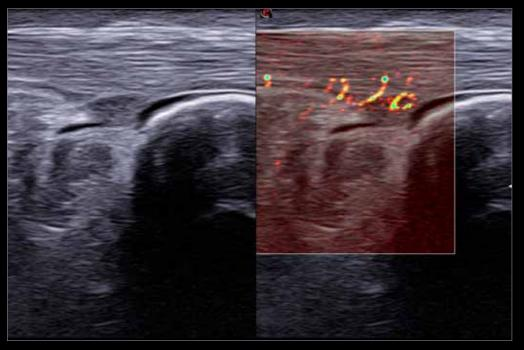


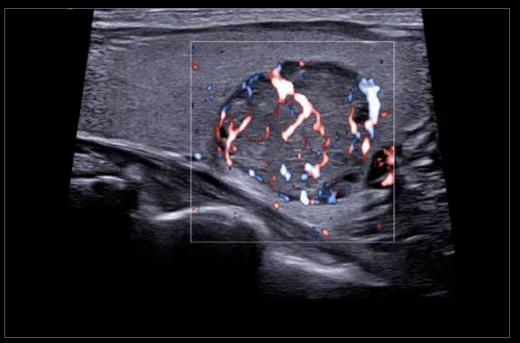
# Infinite horizons in General Imaging and Radiology

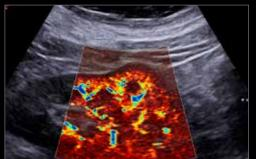
**Optimal image quality**, even in the most **challenging clinical conditions**, is the key to support accurate diagnosis. The perfect answer to every need in General Imaging and Radiology.

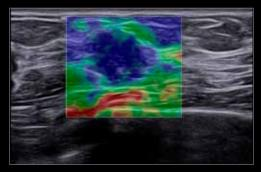






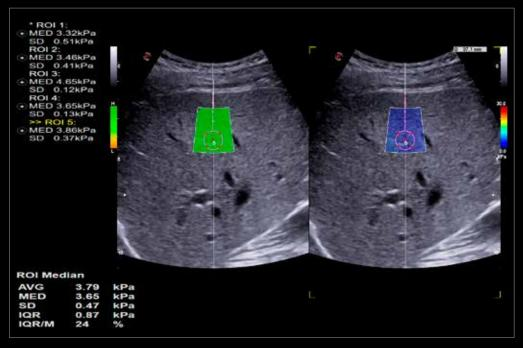


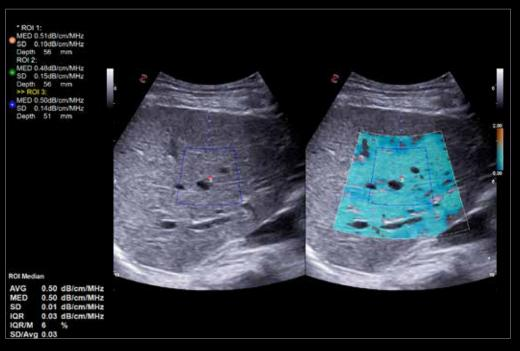




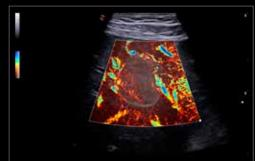
## Infinite horizons in Liver Imaging

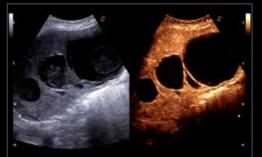
A complete solution to help **detection, monitoring** and **treatment** of hepatic lesions and chronic liver diseases, with a **multiparametric approach** to support integrated diagnosis and therapy guidance.

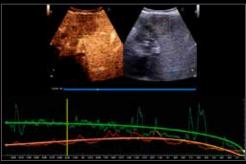












# Infinite horizons in Interventional Imaging

Designed to provide with the most effective path to patient care, MyLab™X9 embeds advanced technologies such as fusion imaging and Virtual Navigator, together with dedicated probes and MyLabRemote to assist in the most challenging interventional procedures, with the best image guidance.

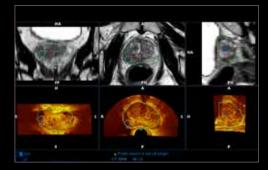


#### MyLab™X9

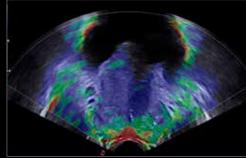
# Infinite horizons in Urology Imaging

MyLab™X9 includes Urology-dedicated technologies, such as the brand-new UroFusion, powered by A.I., providing fusion imaging with automatic US-MRI synchronization, to guide real-time targeted prostate biopsies.

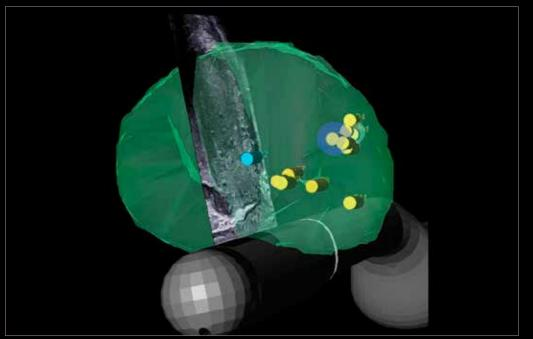













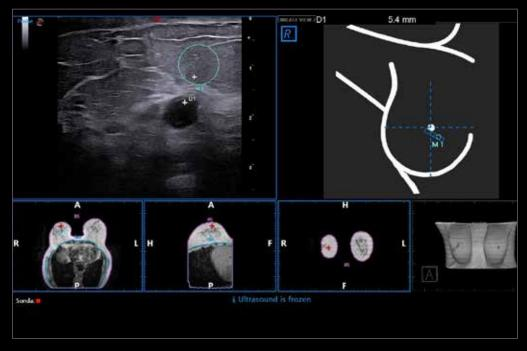


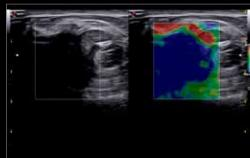
Transrectal and transperineal transducers

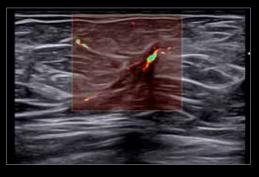
## **Infinite horizons in Breast Imaging**

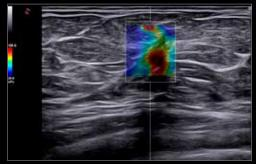
Committed to patient care, Esaote provides a complete package of advanced technologies to assist physicians in **lesion detection**, **characterization** and **follow-up**. With the unique **BreastNav™MRI** feature and its use of Artificial Intelligence, a prone MRI dataset and Ultrasound real-time fusion imaging is now possible.

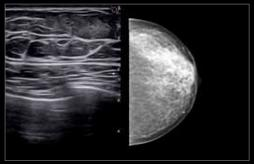








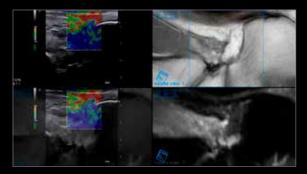




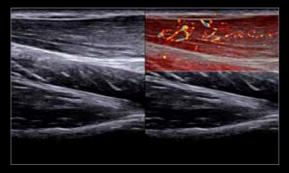


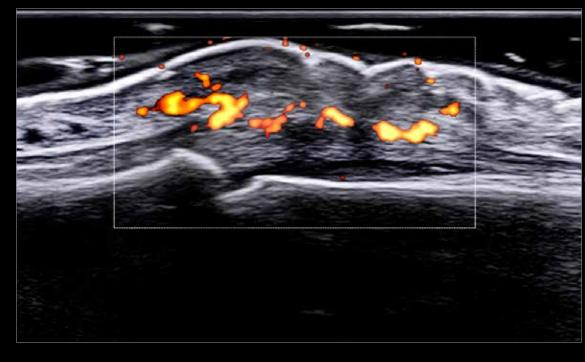
# Infinite horizons in Superficial Imaging

As a consolidated partner of MSK, Sports Medicine, Esaote introduces unprecedented quality to **superficial imaging**, with **MyLab™X9**. Lesion detection, treatment and follow-up of the injury recovery process are supported by the complete range of up to **25MHz** probes and dedicated technologies, such as **QPack** for vascularization level quantification and **QElaXto 2D** for the assessment of tissue stiffness.








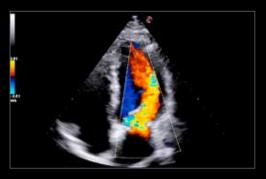




### **Infinite horizons in Shared Service**

With its ultrasound-centric approach, MyLab™X9 guarantees 360° shared-service solutions to cover every discipline from Women's Health to Cardiovascular and Neurosonology applications, by embedding Artificial Intelligence to take one step forward in the facilitation of workflow.

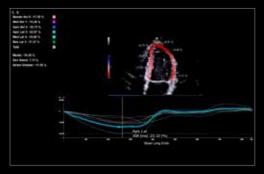




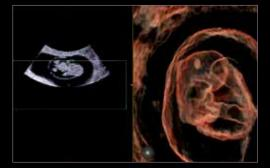




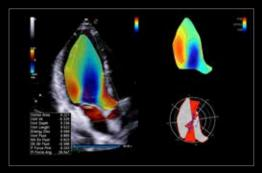






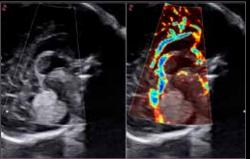












### **Customer Care**



service

coverage



### Remote Technical Support

MyLab™X9 is designed to provide an optimal user experience, via remote assistance, console control sharing, and remote training, to meet any request quickly and effectively.

Our mission is to **protect** and **maximize** system **performance** by increasing the return on your investment.

To pursue this goal, Esaote has created **S@renity program**, **3-year service coverage** to **focus solely on diagnosis**.



### Probe Coverage

The S@renity program provides coverage for all standard probes, with no annual limits.



### On-site Corrective Maintenance

The S@renity program provides On-Site Corrective Maintenance, including the labor and spare parts needed to repair the system.





www.esaote.com



Esaote S.p.A. - sole-shareholder company
Via Enrico Melen 77, 16152 Genova, ITALY, Tel. +39 010 6547 1, Fax +39 010 6547 275, info@esaote.com

MyLab is a trademark of Esaote spa. BreastNav™ and BreastNav™ MRI are powered by Medcom GmBH. CnTI™: The use of Contrast Agents in the USA is limited by FDA to left ventricle opacification and to characterization of focal liver lesions. Technology and features are system/configuration dependent. Specifications subject to change without notice. Information might refer to products or modalities not yet approved in all countries. Product images are for illustrative purposes only. For further details, please contact your Esaote sales representative.

Please visit us online for more information

